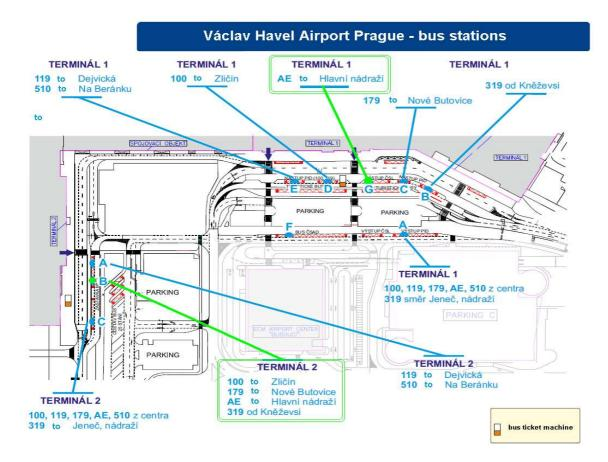
TRANSPORTATION & MAPS

Take Airport Express (Bus AE), from Terminal 1 or 2 to the metro station "Praha Hlavní Nádraží" of the line C <u>http://www.dpp.cz/en/bus-ae-airport-express/</u>

- from 5:45 to 22:30, line AE goes to the metro station "Praha Hlavní Nádraží" of the line C
- interval: 30 minutes
- travel time: 33 minutes
- purchase tickets from the bus driver 60 CZK
- luggage free of charge

http://www.prg.aero/en/parking-transport/transport/public-transit/ http://www.prg.aero/Images/content/EN/transport//Mapa-velka.jpg

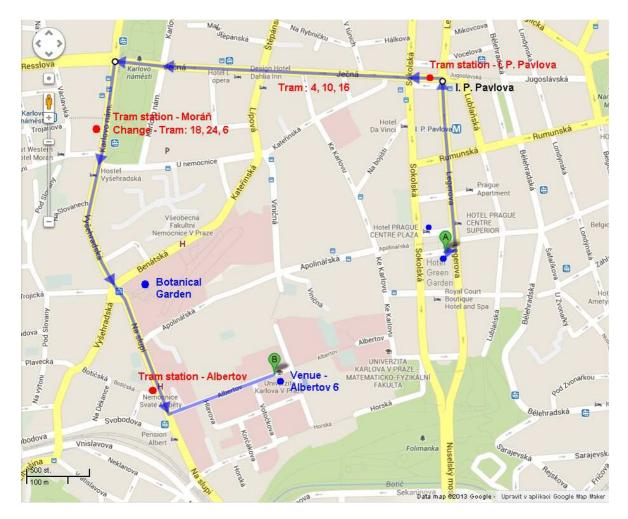




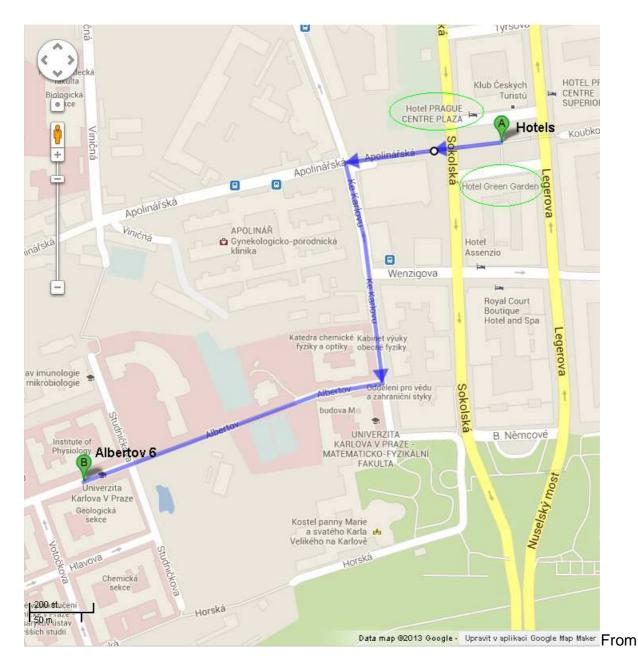
From the metro station **Praha Hlavní Nádraží** to the metro Station **I.P.Pavlova** (<u>http://goo.gl/maps/H344I</u>) - metro line C, 3rd stop.



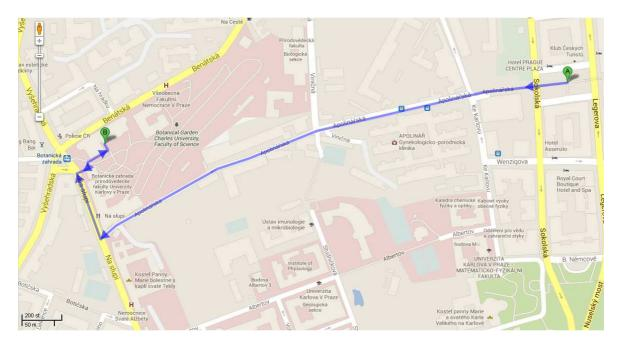
From the Metro Station I.P.Pavlova to Hotels (http://goo.gl/maps/Oh1Wd) - 400 m on foot.



From the **Hotels** to the **Venue**, Faculty of Science, Charles University in Prague, **Albertov** 6 by tram (<u>http://goo.gl/maps/I76LX</u>)



From the **Hotels** to the **Venue**, Faculty of Science, Charles University in Prague, **Albertov** 6 by – 10 minutes on foot (<u>http://goo.gl/maps/wUbki</u>)



From the **Hotels** to the **Botanical Garden of the Charles University**, Na Slupi 16, *Prague* <u>http://bz-uk.cz/en</u> (Monday Reception, 17 June, 2013, 19:30 - 21:30) – 10-15 minutes on foot (<u>http://goo.gl/maps/2a72s</u>)

GENERAL INFORMATION

Metro from 5.00 to 24.00.

- Line A (green), Depo Hostivař-Dejvická
- Line B (yellow), Černý Most–Zličín
- Line C (red), Letňany-Háje

Tickets:

It is recommended to buy the tickets from the machines at the entrance to the Metro (subway) or in news stands.

90 minutes / 32 CZK for all types of public transport in Prague
30 minutes / 24 CZK for all types of public transport in Prague
1 day / 24 hours / 110 CZK for all types of public transport in Prague
3 days / 72 hours / 310 CZK for all types of public transport in Prague

Do not forget to mark your ticket when entering the subway, (in tram, in bus).